



Texas Educator Certification Examination Program Getting Started

Creating a Testing Account Registering Scheduling Your Exam

Creating Your Pearson Testing Account

Texas educator candidates using the Pearson website for the first time to register and schedule to test will need to create a Pearson testing account. Once your new Pearson account is created, any Texas educator examination testing history you may have since 2006 will be available in your Pearson account. This includes your prior score reports.

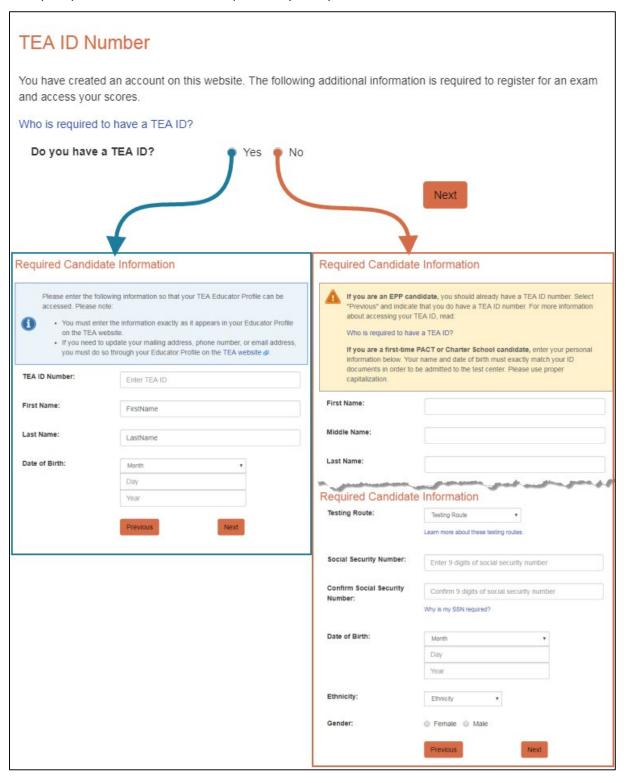
To create a Pearson testing account, you will:

- Specify a permanent email address to use as your username. Do not use an email address that is temporary, such as one associated with a college or district affiliation to which you may not always have access.
- Create a password. Passwords are required to be between 6 and 30 characters and must contain at least one letter and one digit and cannot contain spaces or any of the characters "&=`"<>\[]-".
- **Create a security question and answer.** Your security question will be used to verify your identity should you need to change your password.

Account Information		
All email correspondence from Pearson will be sent to the email address that you indicate. Use a permanent email address , not an account such as one associated with a college or district affiliation to which you may not always have access.		
Before starting, you can read more about creating a testing account and registering for an exam 📙		
Email Address:		
Confirm Email:		
Password:		
	Your password must be between 6 and 30 characters and must contain at least one letter and one digit and cannot contain spaces nor any of the characters "&=`"<>\[]-".	
Confirm Password:		
Security Question:	▼	
Security Answer:		
Next	Your answer to your security question must be between 4 and 128 characters.	

• **Do you already have a TEA ID number?** If you are an EPP candidate, or a Charter School or PACT candidate who has already tested, you will need to provide your TEA ID number so that your Pearson testing account can be linked to your TEA Educator Profile.

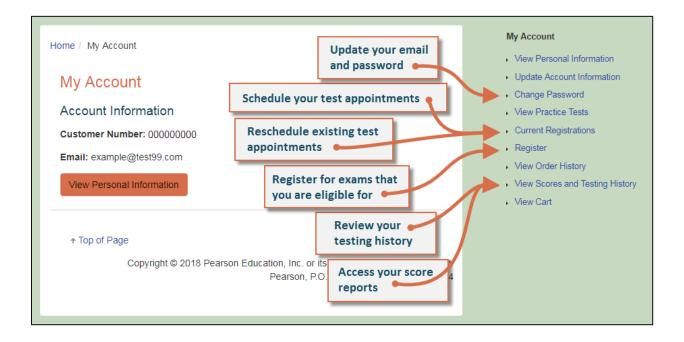
If you are a first-time Charter School or PACT candidate, answer "No" to this question and enter your personal information as requested by the system.



Using Your Pearson Testing Account

Once you have created a Pearson testing account on the <u>Texas Educator Certification Examination</u> <u>Program website</u>, you will be able to:

- · Register for exams that you are eligible for
- Schedule your test appointments
- Reschedule existing test appointments, free of charge, up to 48 hours before your appointment time
- Update your email and password as needed
- Review your testing history
- Access your score reports, for scores reported



Registering for an Exam and Scheduling a Test Appointment

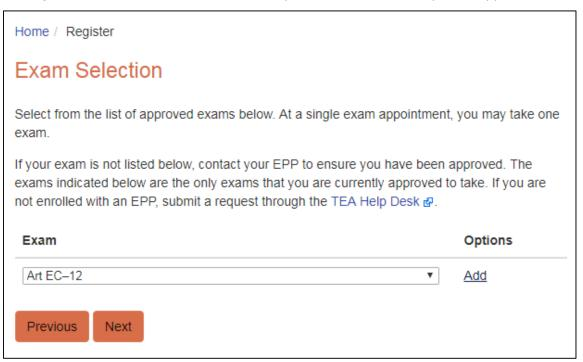
In the Pearson system, registering for an exam is separate from scheduling your test appointment.

- Before registering for an exam, you can <u>use the seat availability tool</u> (use <u>this link for language exams</u>) to confirm that there are available appointments at locations and on dates and times convenient for you.
- You may schedule your testing appointment when you register, or at a later time.
- You may reschedule or cancel your testing appointment, without any fees, up to 48 hours before your scheduled appointment date.
- You must schedule an appointment and test within 170 days of registering for an exam.
- If you withdraw your registration, you will be refunded your exam registration payment, minus \$25. The Texas.gov funds are not refundable.

Registering for an Exam

To register for an exam, choose the "Register" option on the <u>Texas Educator Certification Examination</u> <u>Program website</u>. If you have not yet created a Pearson testing account, please do that first. Then, once you have signed in to your Pearson testing account, you will be ready to register.

1. **Select your exam.** You will be able to select only those exams for which you are approved.



- 2. **Opt in for Alternative Testing Arrangements** if you have documented physical, learning, or cognitive disabilities and require additional arrangements *beyond* the following, which are available for all test-takers without prior approval:
 - o wheelchair access
 - o access to visual enhancement features including color contrast and enlarged font
 - o comfort aids (see the complete list on the Pearson Comfort Aids page)
 - o breaks to use the restroom, take medication, use an inhaler, etc.

Alternative Testing Arrangements Examinees with documented physical, learning, or cognitive disabilities may be eligible for alternative testing arrangements. For information about policies and guidelines and about how to complete and submit the Alternative Testing Arrangements Request Form, read more here.

Before indicating "Yes" below, please review the list of comfort aids & that are available at all test centers without prior approval.

Do you plan to submit a request for alternative testing arrangements?

- No, I do not plan to request alternative testing arrangements.
- Yes, I plan to request alternative testing arrangements.



3. **Review the period for which your registration is valid.** Tests may be scheduled at any time within the 170-day period.

- 4. **Answer the background questions.** These questions are required and are only used for the purpose of evaluating exam questions. They are not maintained as part of your educator certification records.
 - Best Language: What is your best language of communication?
 - First Language: Which language(s) did you first learn as a child?

Background Questions

The following questions are required and are only used for the purpose of evaluating exam questions. They are not maintained as part of your educator certification records.

Best Language

What is your best language of communication?

Best Language selection

- English
- Another Language

First Language

Which language(s) did you first learn as a child?

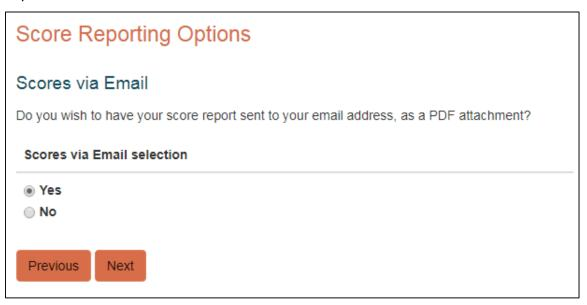
First Language selection

- English Only
- English And Another Language
- Another Language Only

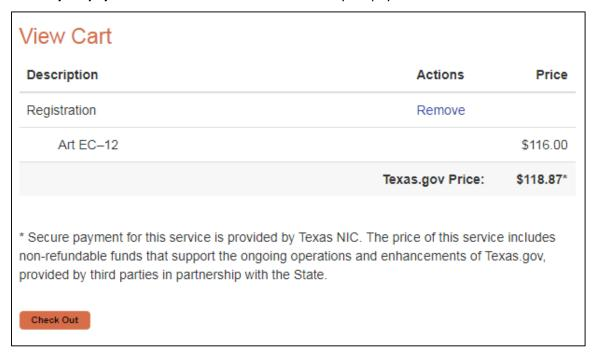
Previous

Next

5. **Select score reporting options.** Your score report will be available in your Pearson testing account at 10 p.m. central time on your score report date, but you may also opt to have it sent to you via email.



6. **Submit your payment.** Follow the instructions to enter your payment information.



You may now schedule your testing appointment or you may choose to complete this step at a later date. Testing appointments must occur within 170 days of registration.

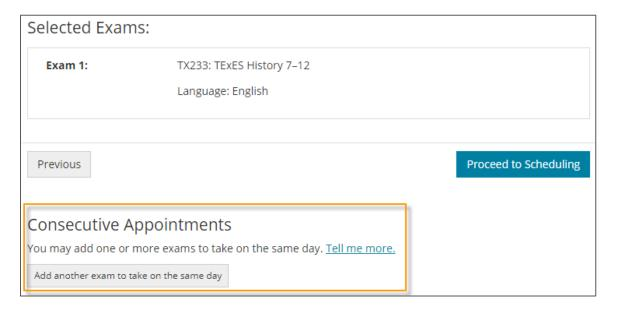
Scheduling a Test Appointment

Before registering for an exam, you can <u>use the seat availability tool</u> (use <u>this link for language exams</u>) to confirm that there are available appointments at locations and on dates and times convenient for you.

When you are ready to schedule your test appointment or if you need to change your test appointment, choose Schedule or Reschedule in your Pearson testing account.

1. **Select one or more exams to schedule.** If you have registered for two exams, you may schedule them in back-to-back appointments on the same day. After selecting the first exam, click the button to "Add another exam to take on the same day."

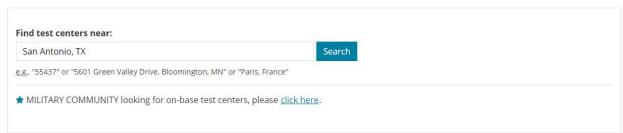
If you do not select this option now, you will not be able to add a second exam later and you will not be able to take both exams back-to-back.



2. **Find nearby test centers.** Enter a zip code or city that is convenient to you, and then select up to three test centers to check appointment availability for each of those locations.

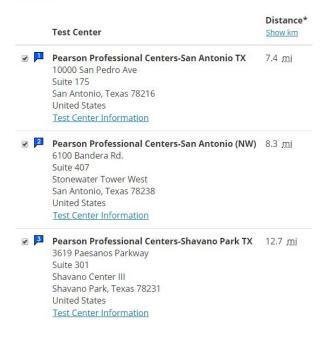
Test Center Search

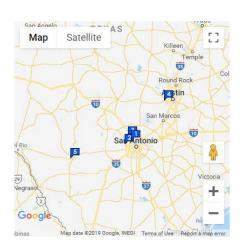
Exam Selection: TX268: TEXES Principal as Instructional Leader | Language: English



You can select up to three test centers to compare availability.

The test center information link may provide more information regarding wheelchair support, parking, directions, and other physical considerations for a test center.





Next

3. **Search available appointment dates for selected test centers.** You can choose a date to see if the test centers have appointments on or near that day, or you can view the appointment calendar for a test center to find available dates.

Appointment Search Preference

Previous

Exam Selection: TX268: TEXES Principal as Instructional Leader | Language: English

Which appointment option are you interested in seeing?

Show me an option on or around this date

Show me a calendar of available dates

Previous

4. **Choose your location, date, and time.** If there is more than one appointment offered at a test center for a desired date, you can select from a list of available times.

Choose Appointment Exam Selection: TX268: TEXES Principal as Instructional Leader | Language: English Test Center Select Date Why can't I find an available appointment? Pearson Professional October 2019 Centers-San Antonio TX September 2019 10000 San Pedro Ave Su Mo Tu We Th Sa Su Mo Tu We Th Fr Sa Suite 175 San Antonio, Texas 78216 4 7 United States Pearson Professional Centers-San Antonio (NW) 28 6100 Bandera Rd. Suite 407 Stonewater Tower West San Antonio, Texas 78238 United States Available start times: Thursday, September 26, 2019 at Pearson Professional Centers-San Pearson Professional Antonio TX Centers-Shavano Park TX Times shown in: America/Chicago - CDT Show 24-hour 3619 Paesanos Parkway Suite 301 Morning Afternoon Shavano Center III Shavano Park, Texas 78231 United States 08:00 AM None available Change Test Centers 11:00 AM

- 5. **Finalize your selection and check out.** Once you choose your desired appointment center and time, you can schedule your test and proceed to check out. There is no payment required in this step.
- 6. **Confirm your information and review testing policies.** Review your personal information and agree to the applicable testing policies. Once you have submitted your order, your exam will officially be scheduled.
- 7. **Save your confirmation.** You will receive an email confirming your appointment date, time, and test center location. You may also view this information in your Pearson testing account at any time. Admission tickets are not required at the test center; your confirmation email is for your reference.