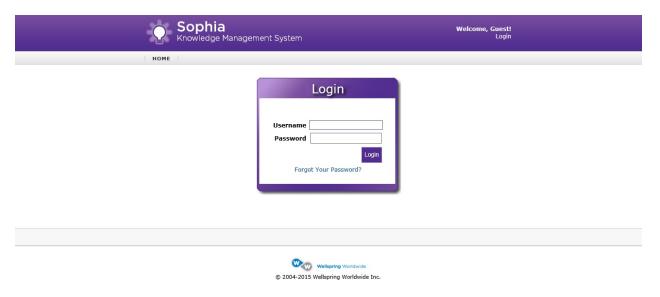
Web-based Invention Disclosure Procedure

OTM uses Sophia, a Wellspring product, to manage all aspects of its technology transfer responsibilities. Sophia offers the capability to have a web-based invention disclosure process so that your invention disclosures are entered directly into Sophia upon submission of your disclosure and approval by OTM. You will still receive an acknowledgement email from OTM, indicating that your disclosure has been received and approved.

Sophia also offers you the capability to see your inventions, patent applications filed, marketing activities undertaken, and investment into the patent application filing and patent prosecution.

Follow the steps below to submit your invention disclosure to OTM:

STEP 1: Go to https://uta.wellspringsoftware.net to login to Sophia. Login by entering your username and password where indicated.



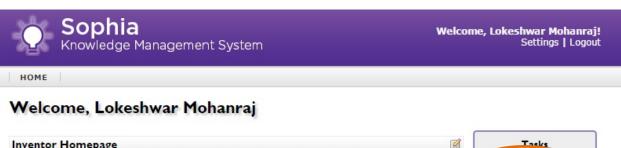
If you do not have a login ID and password for Sophia, email OTM@UTA.EDU to obtain one.

The first thing you will need to do after you log in for the first time is change your password. To change your password, click on "Settings", which appears just under your name at the top right of the page. On the settings page, click on the paper icon with the pencil on top that is all the way to the right on the

line under your name on the main part of the page. (See picture below). Scroll down from there to change your password.

Teri Schultz Details

STEP 2: If you are not already on your Home Page, click on the "Home" tab at the top left of the page. On your Sophia Home Page, in the "**Tasks**" table on the upper right side, click on "New Disclosure".

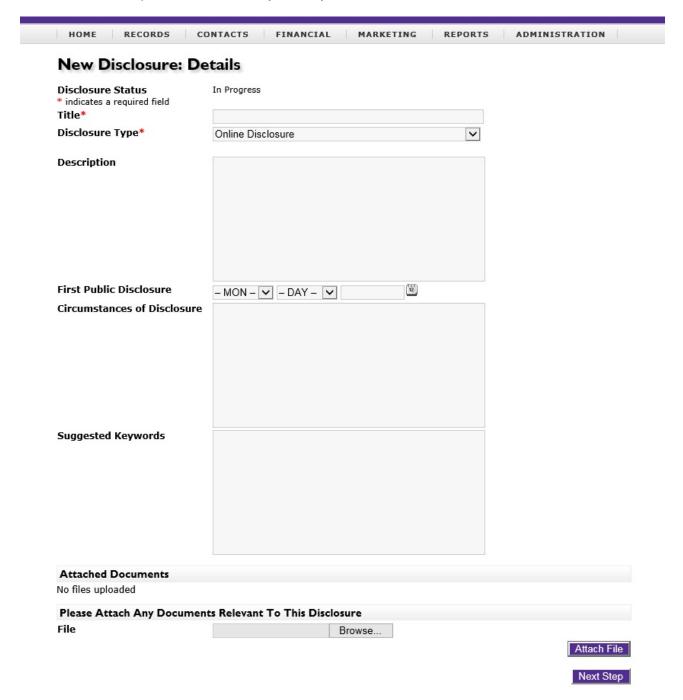






STEP 3: On the first page of the online disclosure form, in the boxes indicated, enter the title of your technology, and a brief description of the technology (like an abstract).

This page asks whether there has already been a public disclosure by asking you to indicate the date and circumstances of such disclosure. If there has not been a public disclosure, you may leave this blank.

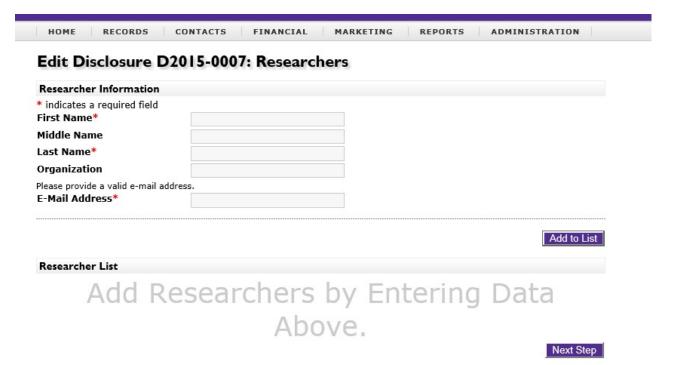


If you have a draft manuscript or any other written material relating to the technology or describing the technology, you can upload it into your online disclosure form. You will be able to upload the document(s) at any point during the disclosure process.

When you have finished filling in the relevant information, click on "**Next Step**" at the bottom of the page.

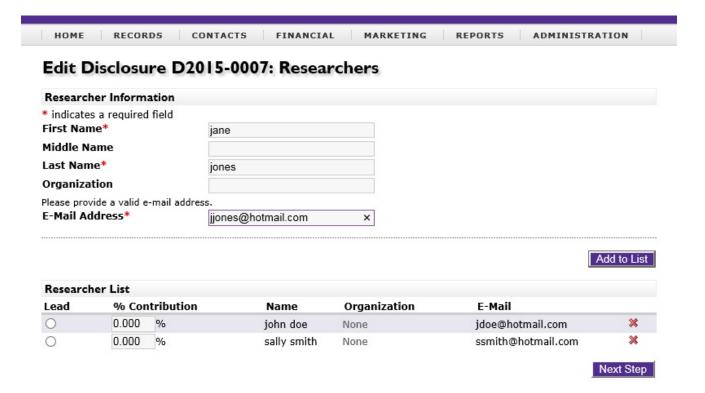
STEP 4: The second page of the online disclosure form allows you to enter information regarding people who were involved with the research that led to the creation of the technology. Enter at least the first and last name, as well as an email address, for each person connected to the research. Click "**Add to List**" after entering the information for each person. The form will reset after you click the "Add to List" icon.

NOTE: This is not an indication of who the inventors are. Inventorship is a legal determination that will be made once a patent application has been drafted and claims have been written.



As researcher names are added to the list, the names will appear in the "Researcher List" at the bottom of the page. Notice that you will have the opportunity to indicate a lead researcher.

If the people involved in the technology have already reached an agreement with respect to distribution of proceeds should the technology result in a marketed product, you can indicate those percentages in the Researcher List as well. Simply enter each percentage where indicated. If you have not reached an agreement with respect to distribution, you can leave those percentages at 0.00% for the time being. We can set those percentages within Sophia at any time.



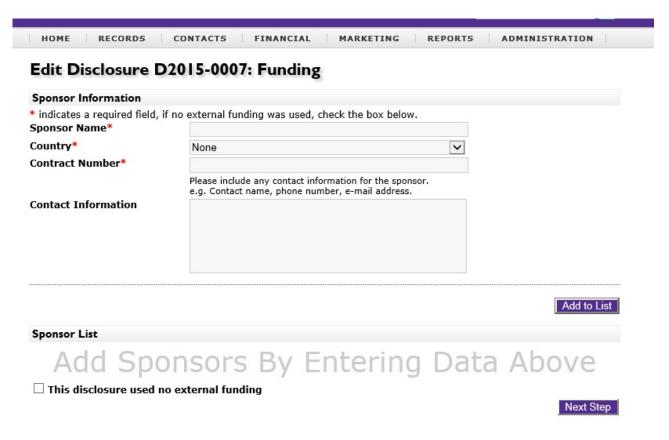
A sample of the Researcher page with Lead Researcher indicated and percentages filled in is below, for your information and convenience.

Researcher Information				
indicates a required field				
Middle Name				
ast Name*				
Organization				
Please provide a valid e-mail address.				
E-Mail Address*				
			-	
			<u> </u>	dd to Lis
Researcher List				
	Name	Organization	E-Mail	
Lead % Contribution				×
ead % Contribution 25 %	John Doe	None	jdoe@hotmail.com	**
	John Doe Jane Jones	None None	jdoe@hotmail.com jjones@hotmail.com	×

Once you have completed filling in Researcher names, click on the "Next Step" icon.

STEP 5: On the third page of the disclosure form, you have the opportunity to indicate whether any external funding, either Federal or private or otherwise, was used to support the creation of the technology. OTM requires this information in order to satisfy reporting obligations to federal funding agencies and/or industry partners who have provided funding to support the research.

If the research from which the disclosed technology resulted was not supported by any funding, check the box next to "This disclosure used no external funding" in order to be able to advance to the fourth page of the disclosure form.



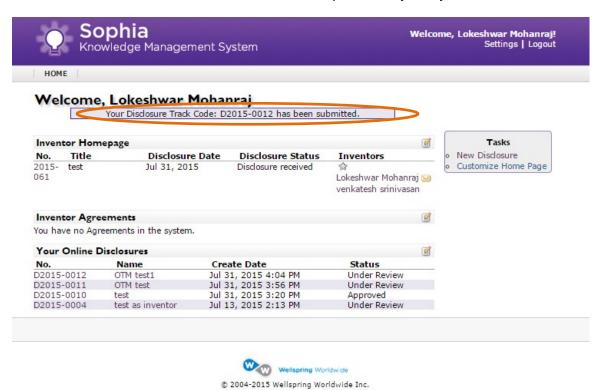
STEP 6: On the fourth and final page of the online disclosure form, you will provide additional information regarding the technology as indicated.

It is very important that you let us know if a manuscript will be published soon or if you are planning to present information regarding the research at a conference or other meeting in the near future. If the answer to the question regarding whether there will be any publication or presentation of the research within the next four months is no, but later you submit a manuscript or agree to present the research at a conference or other meeting, please email OTM at OTM@UTA.EDU to inform us of the upcoming date of public disclosure. It is very important that we have this information in order to preserve the University's rights in the technology.

rvey Questions	
* indicates a required	d field
Briefly describe what useful.	t the intellectual property is and why you consider it to be novel, non-obvious, and
	sults been publicly disclosed in any form (including public presentation, meeting intific publication, thesis publication, etc.)?
○Yes	
O No	
f "yes", please provi	ide details, including the date (dd/mm/yyyy) and the publication/disclosure type
s a publication or ot	her disclosure planned in the next four (4) months?
O Yes	
O No	
Where was the work	norformed?
viiere was the work	performed.
	ged in any consulting work with any organization, including any commercial entity
	ion? If yes, please provide details of such services.
	ion? If yes, please provide details of such services.
	ion? If yes, please provide details of such services.
	ion? If yes, please provide details of such services.
	ion? If yes, please provide details of such services.
	ion? If yes, please provide details of such services.
	ion? If yes, please provide details of such services.
	ion? If yes, please provide details of such services.

Attached Documents

When you have completed the fourth page of the disclosure form, click the "Next" icon at the bottom of the page. You will receive an indication that your disclosure has been submitted. The track code provided applies only to your disclosure. Once approved by OTM, your disclosure will receive a separate Invention Disclosure number, which will be reported to you by OTM.



OTM will be notified that a new invention disclosure has been received. OTM will verify certain information and approve the disclosure. Upon approval of the disclosure, you will receive an email acknowledging OTM's receipt of the disclosure, providing the technology ID number assigned to the disclosure and requesting a kick-off meeting with the inventors. You should receive email acknowledgement of receipt of your disclosure within one business day after its submission.

If you have problems with the form or the process, please email OTM at <u>OTM@UTA.EDU</u>, or call 817-272-6269.

Thank you for submitting your disclosure to the OTM! We look forward to working with you.