Alternative Testing Center Policies and Procedures for Students



DIVISION OF STUDENT AFFAIRS

601 S. Nedderman Dr. | University Hall Room 104 | Arlington, TX 76019 817.272.3420

Contents

Alternative Testing Center (ATC) Student Resource Guide	2
How To Request an Accommodation Letter in the	2
How to Schedule Exams	3
How to Modify & Cancel Exams	6
Exam Check-In Procedures	6
Hours of Operation/Deadlines	6
Summer & Winter Intersession	6
ATC Exam Scheduling Deadlines	7
ATC Guidelines	8
What to expect	8
Scheduling Guidelines	9
Testing Environment	9
Contact Information	10

Alternative Testing Center (ATC) Student Resource Guide

Students with disabilities who need accommodated testing in the ATC must first register with the SAR Center AND complete an appointment with an Accessibility Specialist. Fill out the new student application through <u>SAR Center Online Services</u> and, if possible, upload any supporting documentation. After the application has been received, students are contacted to make an appointment with an Accessibility Specialist. Students MUST attend this appointment to complete the registration process. Once eligible accommodations are approved, students' accommodation letters (faculty notification emails) will be automatically sent to instructors.

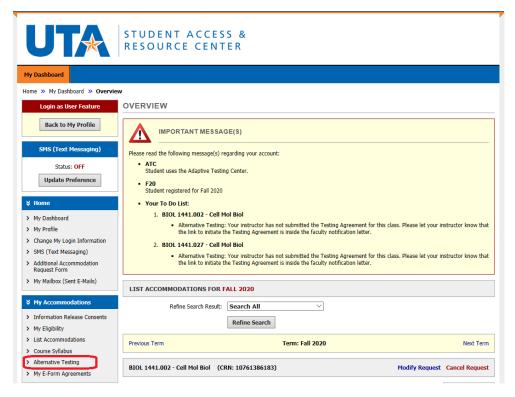
Accommodation Letters (faculty notification emails) must be requested through the AIM Student Portal every semester to receive accommodations for class and exams. Students must request their Accommodation Letters before they can schedule exams.

How To Request an Accommodation Letter in the AIM Student Portal:

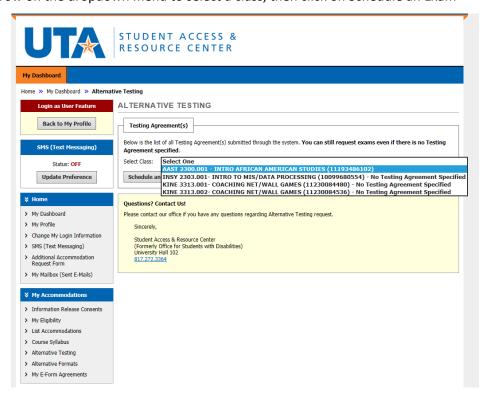
- Click My Dashboard from the homepage
- On the Overview page of My Dashboard select the classes you wish to receive accommodations for by checking the boxes next to each class
- Click Step 2 Continue to Customize Your Accommodations.
- Ensure all the accommodations that you want to use for your classes are selected
 - * The Alternative Testing accommodation must be selected to receive any accommodations for exams
- Click Submit Your Accommodation Request.
- To confirm that your letters have been sent, go back to your Homepage (Dashboard)
- [Requested] will be listed next to each class that was selected which confirms that accommodation letters have been emailed to instructors

How to Schedule Exams

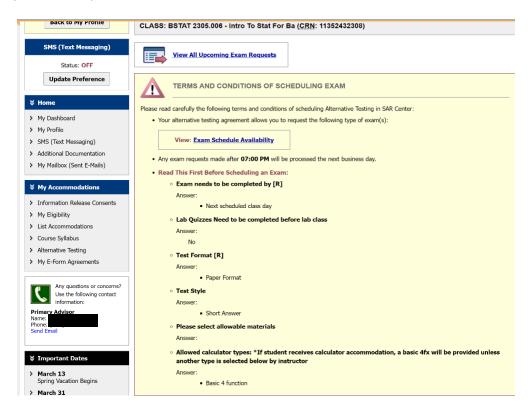
Log in to student AIM portal and click on the Alternative Testing link



• Click the arrow on the dropdown menu to select a class, then click on Schedule an Exam

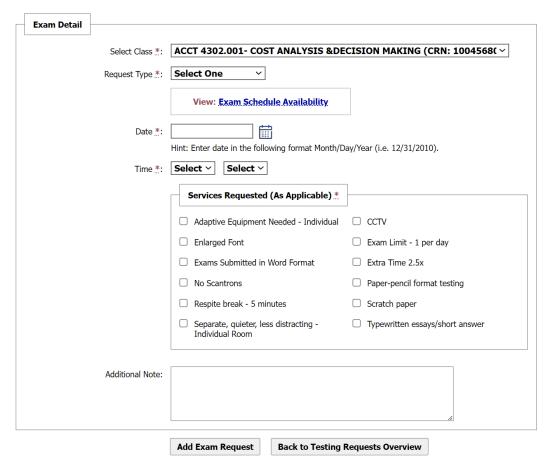


- Be sure to read the instructions in the yellow box labeled TERMS AND CONDITIONS OF SCHEDULING EXAM
 - Use the information in the yellow box to help determine the accommodations needed for the exam. ONLY select the accommodations needed and that pertain to the test format (i.e. paper) and the test style (i.e. multiple choice).



- Fill in the details for the exam in the Exam Detail box
 - Select the appropriate class in the dropdown menu
 - Select the Request Type (e.g. quiz, semester exam, final)

 Type the exam date listed in the syllabus or the date listed in the yellow TERMS AND CONDITIONS box. Use the calendar next to the Date field to choose a date.



- Schedule the exam according to the class time or according to a time specified by instructor.
- Choose the accommodations needed for the exam in the box labeled **Services Requested (As Applicable).**
- Click Add Exam Request
- Use the Additional Note box to provide important messages about your exam.
- Late exam requests require students to enter a reason for making a late request. Late requests are considered on a case-by-case basis.

How to Modify & Cancel Exams

- Click the Alternative Testing link in the AIM student portal
 - A list of scheduled exams should appear, and each exam should display a <u>Modify Request</u> and <u>Cancel</u> Request link
 - Use the Modify link when:
 - additional accommodations need to be added.
 - the start time of an exam needs to be changed.
 - additional notes need to be added.
 - Use the Cancel link when an exam has been canceled or you no longer need testing accommodations for a course.

Exam Check-In Procedures

- Make sure to have necessary testing materials ready BEFORE checking in for an exam. Be sure to:
 - Sharpen pencils
 - Clear calculator memory (if applicable)
 - Have correct scantron or bluebook (if applicable)
 - Have any necessary items related to an accommodation (i.e. auxiliary items)
 - o Have a photo ID
- Put away the rest of your belongings, including cell phones, before checking in for an exam.
- Make sure cell phones are turned off or all notifications and alarms are silenced.
- The check-in staff will read over the exam instructions, then assign students to a testing space. Testing spaces can be in:
 - the Main ATC area where each space is in an individual room or in a cubicle with a computer
 - the Learning Access Center and Student Access and Resource Center (used as overflow on busy testing days)
 - o a meeting room in the University Center (used as overflow on busy testing days)

Hours of Operation/Deadlines

Fall & Spring Semester

Monday – Thursday 8:00am – 7:00pm Friday 8:00am – 5:00pm

Summer Semester & Winter Intersession 8:00am – 5:00pm

Fall & Spring Finals

Monday – Thursday 8:00am – 7:00pm Friday & Saturday 8:00am – 5:00pm

ATC Exam Scheduling Deadlines

Regular Semester Exams, Midterms, and Make-Up Exams:

• Must be scheduled 3 business days in advance

Quizzes:

• Must be scheduled 3 business days in advance

Final Exams:

• Must be scheduled one week (7 days) before the Monday beginning the final exam week.

Sunday	Monday	Tuesday	Wednesday	Thursday	Friday	Saturday		
April 2025								
				17	18	19		
20	Deadline for Scheduling ALL Final Exams	22	23	24	25	26		
27	28	29	30					
May 2025								
				1 Final Exams Begin	2	3		
4	5	6	7	8	9	10		
15	16	17	18	19	20	21		

^{1.} Calendar to illustrate final exam deadline for Spring 2025

Late Exam Requests:

- Any exam scheduled outside of ATC deadlines is considered late and requires the student to add a note about why they are scheduling the exam late.
- All exams should be scheduled at the beginning of the semester to prevent last-minute requests. If you arrive at
 the ATC without making an exam request according to the deadlines, or have made a late exam request, you will
 not be allowed to take your exam in the ATC. Rescheduling your exam may require instructor approval and will
 be approved based on ATC space/proctor availability. We do not accept requests made within 24 hours of an
 exam time.
 - Monday Friday are considered business days and 8:00 AM 5:00PM are considered business hours.
- Students who have submitted more than 1 late exam request, will be asked to meet with their Accessibility Specialist to go over the ATC scheduling procedures and to schedule all remaining exams for the semester.
- Continued late exam requests will result in suspension of ATC use and will require attendance to a meeting that includes the ATC Assistant Director, assigned Accessibility Specialist and the SAR Center Associate Director before being allowed to resume testing with the ATC.

ATC Guidelines

What to expect

- Students are only allowed to have water in a clear or transparent bottle in the Testing Center. Students will be asked to remove the label before entering the testing area, when applicable.
- Students can start testing 15 minutes prior to their start time if space is available.
 - Students who start early will have their time adjusted.
 - Students who arrive 15 minutes or later must obtain written instructor approval AND will have their testing time deducted according to their arrival time.
 - Students who decide not to test with deducted time will be responsible for getting instructor approval to test on a different day.
- Students are responsible for bringing all the necessary testing supplies on exam day.
 Students testing in the ATC will have access to:
 - earplugs.
 - noise-canceling headphones.
 - o facial tissues.
 - lockers to store personal belongings.
 - ATC is not responsible for any personal belongings that are not secured in a locker. We encourage students to only bring necessary testing materials, when possible.
 - clocks to monitor remaining exam time.
 - desktop computers with
 - LockDown Browser.
 - Webcams.
 - internet access (for online exams only).
- Items NOT allowed in the ATC Testing Space (unless item is a pre-authorized accommodation):
 - Unauthorized notes or papers of any kind
 - Food or drinks (water in a clear/transparent container is the only exception)

- Hats, backpacks, or unapproved items of any kind
- Cell phones, smart watches, tablets, or other electronic devices
- E-cigarettes or vaporizers of any kind
- Any items not essential for completing an exam
- Students are allowed one 5-minute break per hour while testing unless the student has an accommodation that requires more time for breaks or more breaks overall. Testing time will continue during breaks and students are responsible for keeping track of their remaining testing time.

Scheduling Guidelines

- Students should schedule exams at the same date and time as the rest of the class or according to instructor guidelines in the Testing Agreement. Students will need to obtain prior, written approval from their instructor to schedule an exam at a different time.
- Scheduled exams can be modified or canceled in the AIM student portal. Changes and cancellations need to be completed at least 2 business days before the exam date.
- Students that miss a deadline can ask the course instructor to provide accommodations for a test. However, if the course instructor cannot accommodate a student, then the student may have to take the exam without accommodations. Exceptions to ATC deadlines may be approved on a case-by-case basis.
- If there are no exam dates listed in the yellow box labeled **TERMS AND CONDITIONS OF SCHEDULING EXAM**, then students should email their instructors about it and copy the ATC on the email.
- If an exam is scheduled outside of the class time, then it must be scheduled to overlap with the class time, or students may be asked to schedule their exam on the following business day. Students must have instructor approval to take exams that do not overlap with the class time.

Testing Environment

- Students arriving early should remain in the hallway until they are ready to start their exam. This is to prevent overcrowding in the ATC main lobby. There is seating available to students throughout the main floor of University Hall.
- All testing spaces are monitored for test security purposes. Testing spaces may be monitored by a camera surveillance system or by a human test proctor.
- If you need to leave the ATC during a test for any reason, please check in with the ATC staff first.
- Students should notify the ATC staff immediately about concerns with test questions, instructions, or the testing environment.
- Students must complete their exams during the scheduled testing time. This includes filling out scantrons.
- All testing materials must be returned to the ATC staff during checkout. Students are not allowed to keep testing materials unless given explicit permission from the course instructor.
- The ATC may not be able to accommodate all exams in our space during busy testing days, like during final exams. The ATC staff will move scheduled exams to various locations on campus. Students will be notified about any change in location before the scheduled exam date.

Contact Information

Email: alternativetesting@uta.edu

Phone: 817-272-3420

Address:

601 S. Nedderman Dr. University Hall, Room 104 Arlington, TX 76019

10